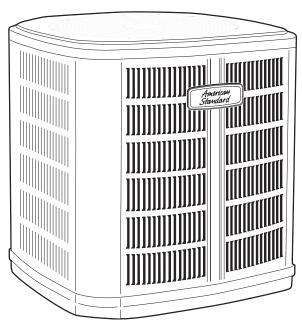


## **Submittal**

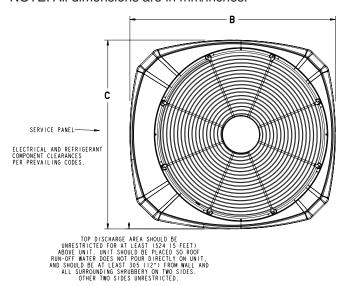
### 2Ton Split System Cooling — 1 Ph

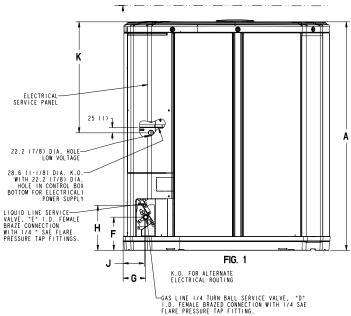
4A7A7024A



**Note:** "Graphics in this document are for representation only. Actual model may differ in appearance."

#### NOTE: All dimensions are in mm/inches.





From Dwg. D152862 Rev. 21

**Product Specifications** 

Product Specifications									
OUTDOOR UNIT ①②	4A7A7024A1000C								
POWER CONNS. — V/PH/HZ ③	208/230/1/60								
MIN. BRCH. CIR. AMPACITY	13.4								
BR. CIR. PROT. RTG. – MAX. (AMPS)	20								
COMPRESSOR	DURATION™ - SCROLL								
NO. USED - NO. STAGES	1 - 2								
VOLTS/PH/HZ	208/230/1/60								
R.L. AMPS ⑦ - L.R. AMPS	10.2 - 55.2								
FACTORY INSTALLED									
START COMPONENTS ®	NO								
INSULATION/SOUND BLANKET	NO								
COMPRESSOR HEAT	NO								
OUTDOOR FAN	PROPELLER								
DIA. (IN.) - NO. USED	27.6 - 1								
TYPE DRIVE - NO. SPEEDS	DIRECT - 1								
CFM @ 0.0 IN. W.G. @	3200								
NO. MOTORS - HP	1 - 1/8								
MOTOR SPEED R.P.M.	835								
VOLTS/PH/HZ F.L. AMPS	200/230/1/60 0.71								
	-								
OUTDOOR COIL — TYPE ROWS - F.P.I.	SPINE FIN™								
FACE AREA (SQ. FT.)	1 - 24 27.86								
TUBE SIZE (IN.)	27.86 3/8								
REFRIGERANT	R-410A 9 LBS 4 OZ.								
LBS. — R-410A (O.D. UNIT) ⑤ FACTORY SUPPLIED	9 LBS 4 OZ. YES								
LINE SIZE - IN. O.D. GAS ®	3/4								
LINE SIZE - IN. O.D. GAS (6)	3/8								
CHARGING SPECIFICATION	9/0								
SUBCOOLING	9°F								
DIMENSIONS	HXWXD								
CRATED (IN.)	46.4 X 35.1 X 38.7								
WEIGHT									
SHIPPING (LBS.)	280								
NET (LBS.)	244								

- ① Certified in accordance with the Air-Source Unitary Air-conditioner Equipment certification program, which is based on AHRI standard 210/240. In order to achieve AHRI standard rating, the indoor fan time delay on the comfort control must be enabled.
- ② Rated in accordance with AHRI standard 270.
- ③ Calculated in accordance with Natl. Elec. Codes. Use only HACR circuit breakers or fuses.
- (5) This value approximate. For more precise value see unit nameplate.
- Max. linear length 60 ft.; Max. lift Suction 25 ft.; Max lift Liquid 25 ft. For greater length consult refrigerant piping software Pub. No. 32-3312-0\* (\* denotes latest revision).
- This value shown for compressor RLA on the unit nameplate and on this specification sheet is used to compute minimum branch circuit ampacity and max. fuse size. The value shown is the branch circuit selection current.
- (§) No means no start components. Yes means quick start kit components. PTC means positive temperature coefficient starter.

MODEL	BASE	Α	В	С	D	E	F	G	Н	J	K
4A7A7024A	4	1045 (41-1/8)	946 (37-1/4)	870 (34-1/4)	3/4	3/8	152 (6)	98 (3-7/8)	219 (8-5/8)	86 (3-3/8)	711 (28)

#### **Sound Power Level**

Model	A-Weighted Sound	Full Octave Sound Power [dB]							
	Power Level [dB(A)]	63 Hz	125 Hz	250 Hz	500 Hz	1000 Hz	2000 Hz	4000 Hz	8000 Hz
4A7A7024A1	72	70	69	63	66	60	56	53	48

Note: Rated in accordance with AHRI Standard 270-2008

# Mechanical Specification Options

#### General

The outdoor condensing units are factory charged with the system charge required for the outdoor condensing unit, ten (10) feet of tested connecting line, and the smallest rated indoor evaporative coil match. This unit is designed to operate at outdoor ambient temperatures as high as 115°F. Cooling capacities are matched with a wide selection of air handlers and furnace coils that are AHRI certified. The unit shall be certified to UL 1995. Exterior is designed for outdoor application.

#### Casing

Unit casing is constructed of heavy gauge, G60 galvanized steel and painted with a weather-resistant powder paint on all louvers and panels. Corrosion and weatherproof CMBP-G30 DuraBase™ base.

#### **Refrigerant Controls**

Refrigeration system controls include condenser fan, compressor contactor and high pressure switch. High and low pressure controls are inherent to the compressor. A factory installed liquid line drier is standard.

#### Compressor

The Duration® 2-stage compressor features internal over temperature and pressure protection and hermetic motor. Other features include: roto lock suction and discharge refrigerant connections, centrifugal oil pump and modular plugs for electrical connections.

#### **Condenser Coil**

The outdoor coil provides low airflow resistance and efficient heat transfer. The coil is protected on all four sides by louvered panels.

#### **Low Ambient Cooling**

As manufactured, this unit has a cooling capability to 55°F. For low ambient cooling below 55° see Application Guide APP-APG014-EN.



About American Standard Heating and Air Conditioning

American Standard has been creating comfortable and affordable living environments for more than a century. For more information, please visit www.americanstandardair.com.





The AHRI Certified mark indicates company participation in the AHRI Certification program. For verification of individual certified products, go to ahridirectory.org.

The manufacturer has a policy of continuous data improvement and it reserves the right to change design and specifications without notice. We are committed to using environmentally conscious print practices.

4A7A7024A-SUB-1D-EN 14 Oct 2020 Supersedes 4A7A7024A-SUB-1C-EN (May 2020)