| For Residential and Commercial Applications |  |                      |  |  |
|---|--|----------------------|--|--|
| Job Name                                    |  | Engineer / Architect |  |  |
| Job Location                                |  | Wholesaler           |  |  |
| Submittal Date                              |  | Contractor           |  |  |

# **BL3** Speedi Plumb<sup>®</sup> PLUS Braided Toilet Connectors - Compression Inlet for Low Boy Toilets

*Use:* For use in potable water distribution systems in accessible locations only.

#### **Design Features:**

- Engineered polymer braided fibers bend freely without kinking or crimping
- EPDM inner hose ensures durability
- Rubber washers provide a large pliable sealing surface and ensure a long lasting water-tight connection
- Long wing nuts allow for quick connection and ensure dependable thread engagement
- 8-sided pneumatic crimp provides greater dependability for reliable nut-to-hose connections
- . Ø No Lead

### **Operating Specifications:**

**Temperature:** 40°- 140° F, intermittent to 180° F


*Pressure:* 125 PSI maximum

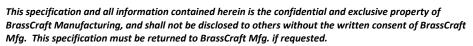
**Tubing Diameter:** 0.450" ID (0.660" OD)

| MATERIAL SPECIFICATIONS |                           |  |
|-------------------------|---------------------------|--|
| Inner Hose              | EPDM                      |  |
| Braiding                | PVC coated polyester yarn |  |
| Barb                    | Brass                     |  |
| Ferrule                 | Zinc-plated steel         |  |
| Nut                     | Polypropylene             |  |
| Washer                  | Rubber                    |  |
| Compression Nut         | Brass, chrome plated      |  |

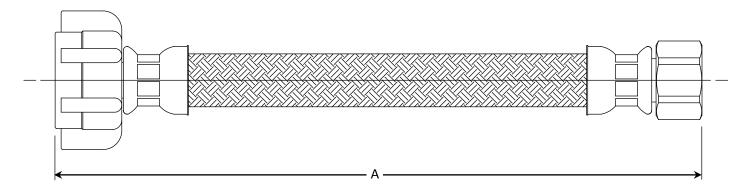
#### Part Listing:

| BL3-6DL F  | 1/2" compression x 7/8" ballcock x 6" length  |
|------------|---|
| BL3-9DL F  | 1/2" compression x 7/8" ballcock x 9" length  |
| BL3-12DL F | 1/2" compression x 7/8" ballcock x 12" length |





## **BL3 Speedi Plumb® PLUS Braided Toilet Connectors -Compression Inlet for Low Boy Toilets**



| PART DIMENSIONS (Inches) |             |  |  |
|--------------------------|-------------|--|--|
| Model                    | DIM. A      |  |  |
| BL3-6DL                  | 6.0 / 7.0   |  |  |
| BL3-9DL                  | 9.0 / 10.0  |  |  |
| BL3-12DL                 | 12.0 / 13.0 |  |  |

#### **Listings & Certifications:**

- IAPMO listed to ASME A112.18.6 and CSA B125.6 (File # 0452)
- CSA listed to ASME A112.18.6 and CSA B125.6 (File #204593)
- No-Lead product CSA listed to Low-Lead Content Certification Program – Plumbing Products Class 6853-01







